

November 2018

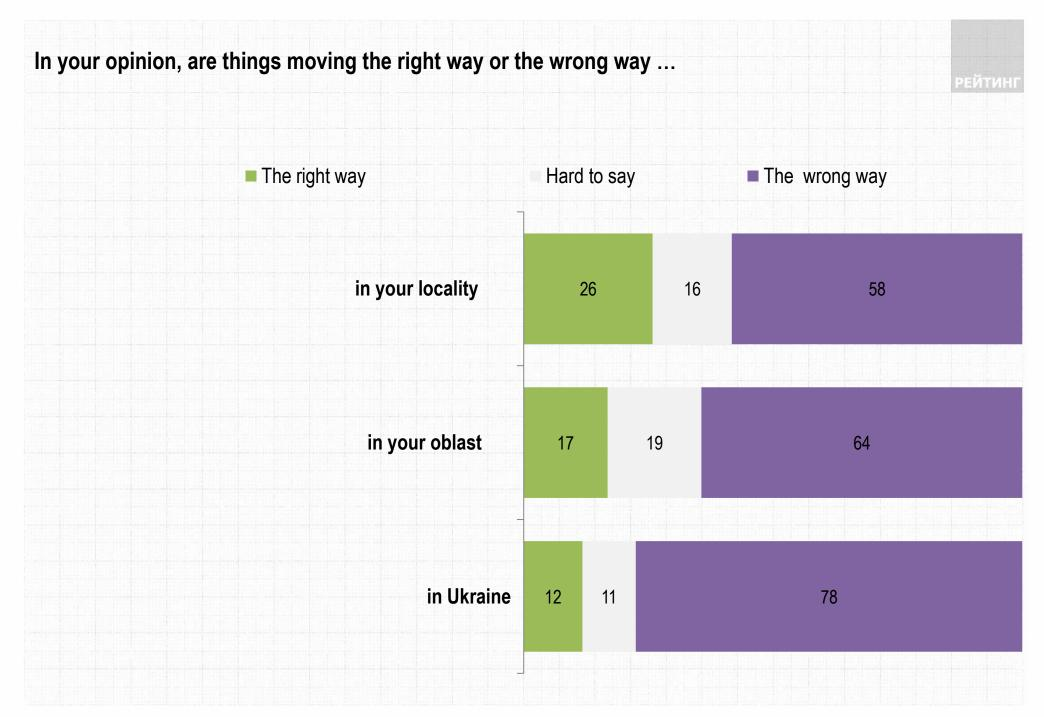
Methodology

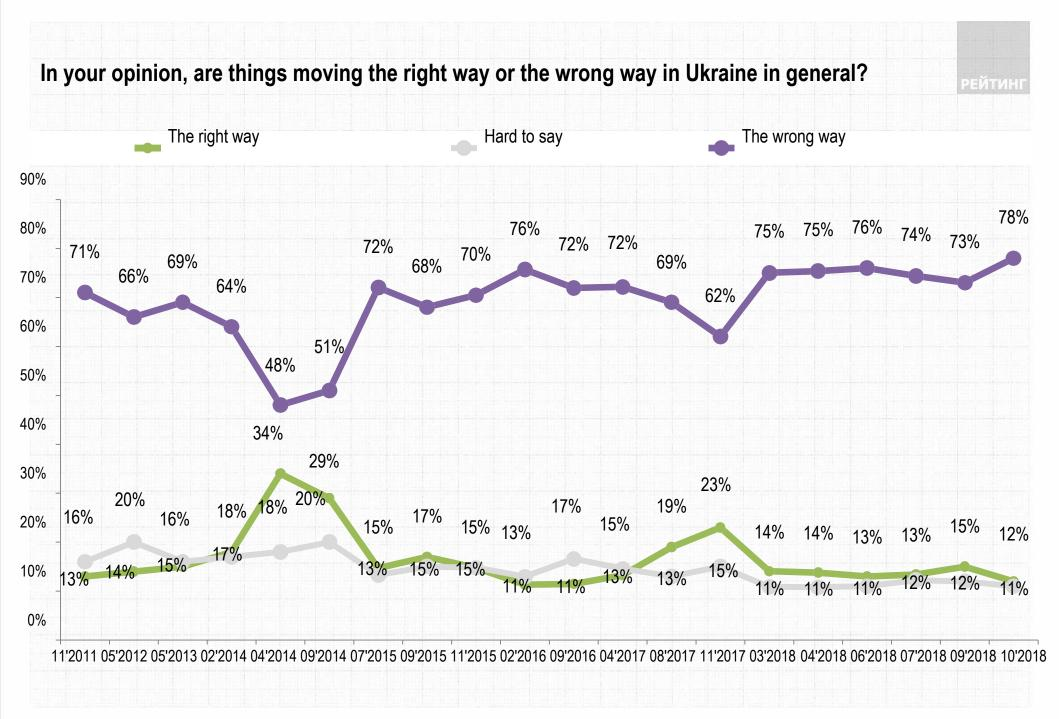
- The study was conducted by three companies: Kyiv International Institute of Sociology, the Ukrainian Centre for Economic and Political Studies named after O.Razumkov and Sociological Group "Rating".
- $\,\circ\,$ Audience: population of Ukraine from 18 y.o. and older.
- \circ The sample is representative with respect to age, gender, regions and the type of locality.
- Sample size: 10,000 respondents.
- $\circ~$ Formal face-to-face interviews
- Sampling error: not more than 1.0%
- Study period: 19 October 2 November 2018

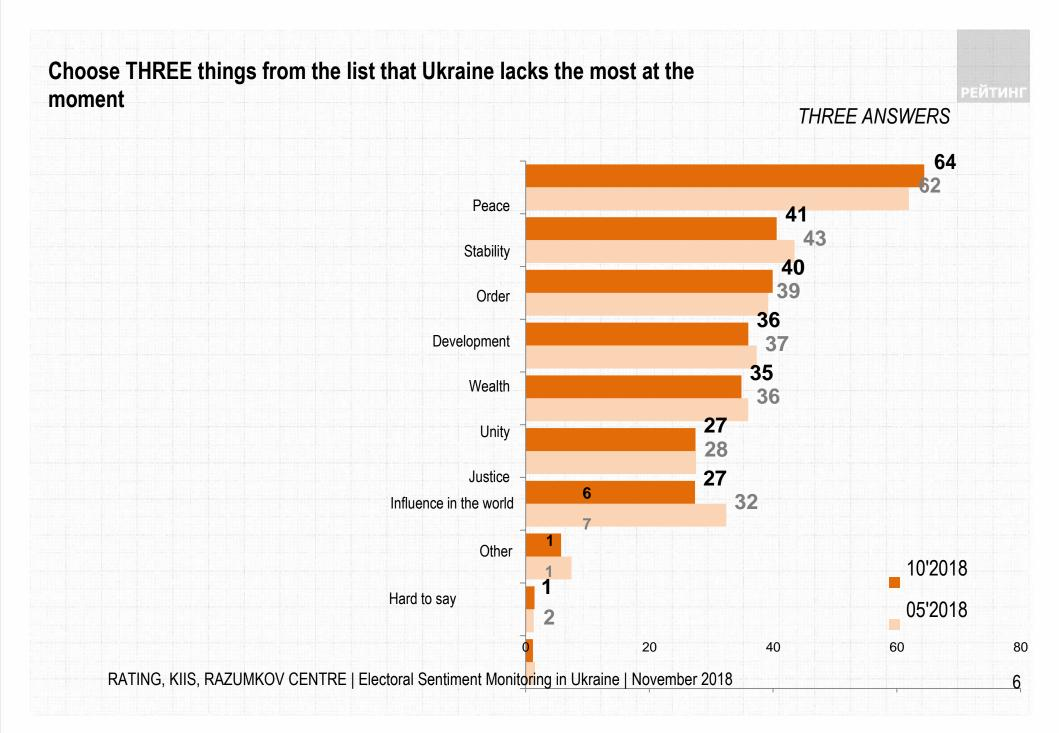


Oblast Distribution:

Assessment of the Situation in the Country





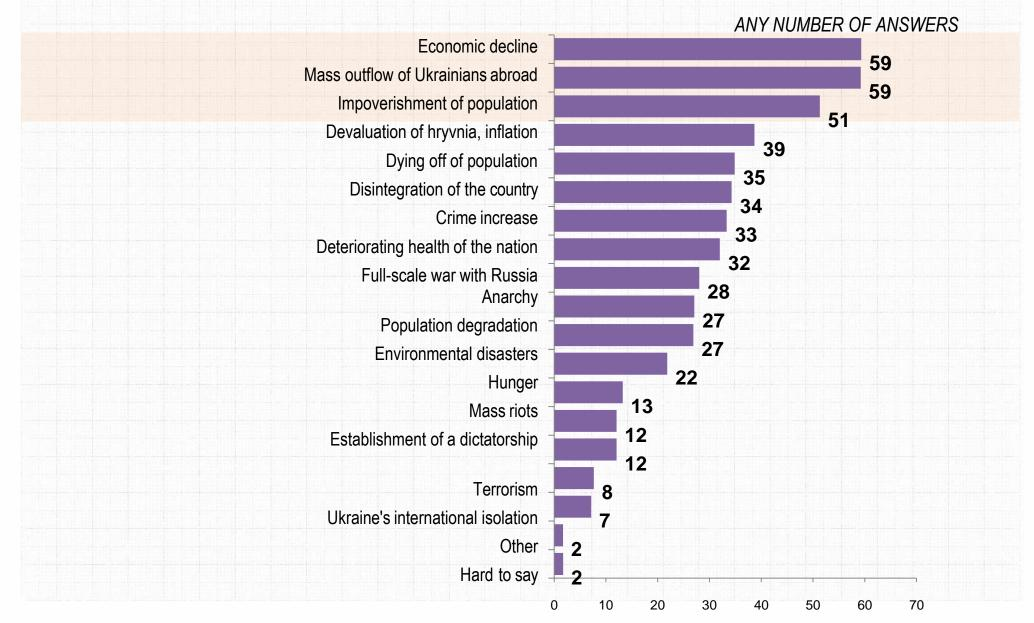


Choose THREE things from the list that Ukraine lacks the most at the moment

REGIONS West Halychyna North Kyiv East Centre South **Donbas** Peace Stability Order Development Wealth Unity Justice Influence in the world Other Hard to say

Which of these threats is the most topical for Ukraine today?

РЕЙТИНГ



Which of these threats is the most topical for Ukraine today?

РЕИТИНГ

ANY NUMBER OF ANSWERS

West	Halychyna	Centre	North	Kyiv	South	East	Donbas
55	56	58	51	55	71	65	60
63	70	58	54	56	65	58	46
44	41	47	47	49	64	59	55
37	38	38	33	36	49	41	36
25	31	39	31	30	45	42	30
31	27	39	29	25	49	36	37
22	24	32	29	44	46	40	29
25	29	32	30	30	42	35	32
27	40	37	25	24	25	23	22
22	33	36	23	24	34	24	20
18	20	27	24	32	36	33	23
15	21	19	22	26	26	24	23
7	6	12	14	11	22	15	20
6	7	12	9	12	21	16	14
8	9	9	9	10	23	14	13
5	7	7	6	6	14	7	12
4	4	6	7	6	12	10	7
2	1	2	1	2	1	3	2
1	1	2	4	3	1	2	1
	55 63 44 37 25 31 22 25 27 22 18 15 7 22 18 15 7 6 8 5 4	55 56 63 70 44 41 37 38 25 31 31 27 22 24 25 29 27 40 22 33 18 20 15 21 7 6 6 7 8 9 5 7 4 4	55 56 58 63 70 58 44 41 47 37 38 38 25 31 39 31 27 39 22 24 32 25 29 32 25 29 32 27 40 37 22 33 36 18 20 27 15 21 19 7 6 12 6 7 12 8 9 9 5 7 7 4 4 6 2 1 2	55 56 58 51 63 70 58 54 44 41 47 47 37 38 38 33 25 31 39 31 31 27 39 29 22 24 32 29 25 29 32 30 27 40 37 25 22 33 36 23 18 20 27 24 15 21 19 22 7 6 12 14 6 7 12 9 8 9 9 9 5 7 7 6 4 4 6 7 2 1 2 1	55 56 58 51 55 63 70 58 54 56 44 41 47 47 49 37 38 38 33 36 25 31 39 31 30 31 27 39 29 25 22 24 32 29 44 25 29 32 30 30 27 40 37 25 24 22 33 36 23 24 18 20 27 24 32 15 21 19 22 26 7 6 12 14 11 6 7 12 9 12 8 9 9 9 10 5 7 7 6 6 4 4 6 7 6 2 1 2 1 2	55 56 58 51 55 71 63 70 58 54 56 65 44 41 47 47 49 64 37 38 38 33 36 49 25 31 39 31 30 45 31 27 39 29 25 49 22 24 32 29 44 46 25 29 32 30 30 42 27 40 37 25 24 25 22 33 36 23 24 34 18 20 27 24 32 36 15 21 19 22 26 26 7 6 12 14 11 22 6 7 12 9 12 21 8 9 9 9 10 23 5 7 7 6 6 14 4 4 6 7 6 12	55 56 58 51 55 71 65 63 70 58 54 56 65 58 44 41 47 47 49 64 59 37 38 38 33 36 49 41 25 31 39 31 30 45 42 31 27 39 29 25 49 36 22 24 32 29 44 46 40 25 29 32 30 30 42 35 27 40 37 25 24 25 23 22 23 36 23 24 34 24 18 20 27 24 32 36 33 15 21 19 22 26 26 24 7 6 12 14 11 22 15 6 7 12 9 12 21 16 8 9 9 9 10 23 14 5 7 7 6 6 14 7 4 4 6 7 6 12 10 2 1 2 1 2 1 3

Which of these threats is the most topical for Ukraine today?

РЕИТИНІ

	ANY NUMBER OF ANSWERS					
AGE	18-29	30-39	40-49	50-59	60+	
Economic decline	58	58	60	60	60	
Mass outflow of Ukrainians abroad	63	60	62	59	54	
Impoverishment of population	44	49	51	54	56	
Devaluation of hryvnia, inflation	42	42	40	36	36	
Dying off of population	27	34	37	36	39	
Disintegration of the country	33	34	36	37	33	
Crime increase	30	34	35	35	33	
Deteriorating health of the nation	27	30	33	33	36	
Full-scale war with Russia	30	28	26	29	27	
Anarchy	24	28	28	28	28	
Population degradation	28	28	29	28	24	
Environmental disasters	21	22	22	23	21	
Hunger	10	12	13	14	16	
Establishment of a dictatorship	10	12	13	14	12	
Mass riots	12	12	12	13	12	
Terrorism	8	7	8	8	7	
Ukraine's international isolation	6	7	8	8	7	
Other	1	2	1	2	2	
Hard to say	2	1	2	2	2	

PROBLEMS

Which problems are currently most important for the country?

РЕЙТИНГ

66

NOT MORE THAN 3 ANSWERS

Military conflict in the East of Ukraine Bribery and corruption in the government 43 Lack of jobs, unemployment 30 Low salary or pension 30 Growth of utility tariffs 27 Growing prices of main products, inflation 17 Insufficient level of social protection 14 Inability to access high-quality healthcare services 14 Social stratification, a gap between the poor and the rich 11 Growth of crime, insufficient safety in the streets 10 Poor conditions for small/medium business development 8 Lack of freedom and democracy 3 Inability to access high-quality education 3 Other 3 Hard to say 10 20 30 40 50 60 0

RATING, KIIS, RAZUMKOV CENTRE | Electoral Sentiment Monitoring in Ukraine | November 2018

80

70

Which problems are currently most important for the country?

РЕЙТИНГ

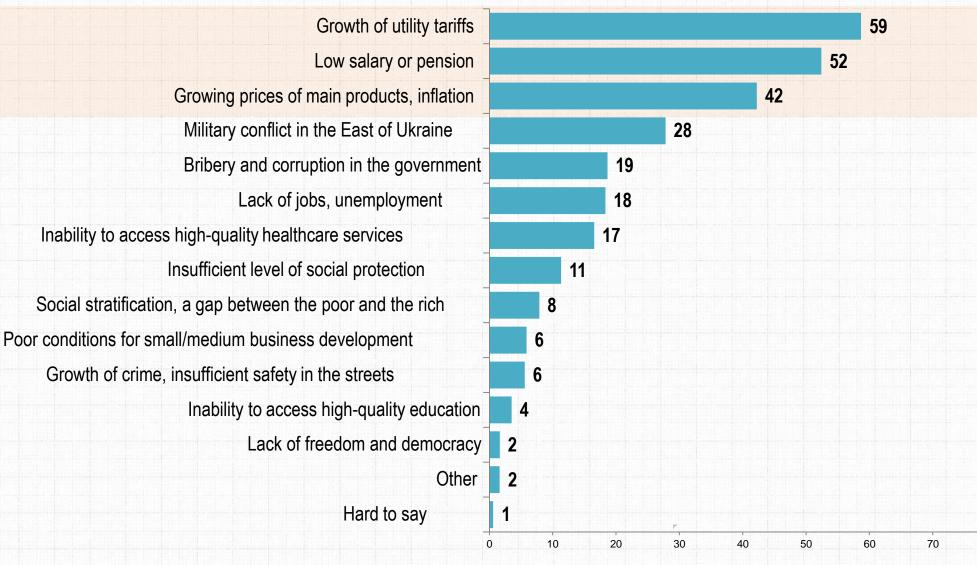
NOT MORE THAN 3 ANSWERS

						NOTIN	JAL THAN J	ANSWLING
REGIONS	West	Halychyna	Centre	North	Kyiv	South	East	Donbas
Military conflict in the East of Ukraine	59	72	64	64	67	69	63	76
Bribery and corruption in the government	44	50	45	45	44	41	40	32
Lack of jobs, unemployment	32	34	35	25	16	38	27	36
Low salary or pension	36	27	35	28	22	29	30	28
Growth of utility tariffs	28	22	26	27	19	29	30	28
Growing prices of main products, inflation	26	13	16	18	10	16	17	15
Insufficient level of social protection	13	11	12	13	14	15	15	17
Inability to access high-quality healthcare services	11	11	14	16	16	15	14	14
Social stratification, a gap between the poor and the rich	13	11	12	12	17	12	10	7
Growth of crime, insufficient safety in the streets	4	6	7	10	16	15	13	8
Poor conditions for small/medium business development	5	8	7	8	10	8	9	6
Lack of freedom and democracy	1	2	2	3	4	4	5	4
Inability to access high-quality education	2	2	4	4	3	4	4	3
Other	2	1	2	1	5	2	5	2
Hard to say		1	1	1	3	1	1	1

Which of the following problems are currently most important for you personally?

РЕЙТИНІ

NOT MORE THAN 3 ANSWERS



RATING, KIIS, RAZUMKOV CENTRE | Electoral Sentiment Monitoring in Ukraine | November 2018

80

Which of the following problems are currently most important for you personally?

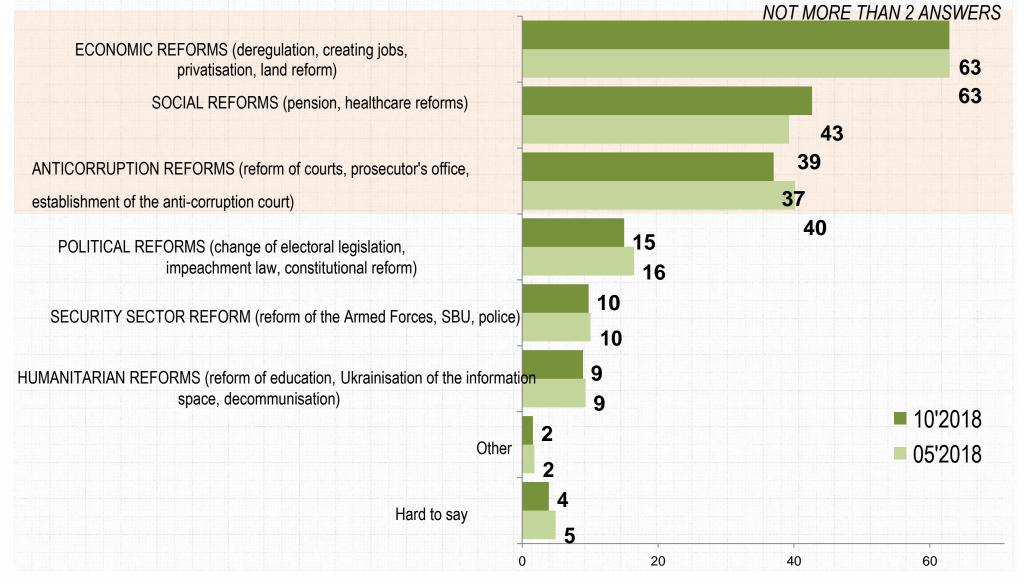
РЕЙТИНГ

						NOT N	<i>I</i> ORE THAN	3 ANSWERS
REGIONS	West	Halychyna	Centre	North	Kyiv	South	East	Donbas
Growth of utility tariffs	57	50	50	61	49	71	66	59
Low salary or pension	55	52	56	51	42	60	52	45
Growing prices of main products, inflation	44	32	36	45	36	50	48	40
Military conflict in the East of Ukraine	24	32	33	25	29	16	27	42
Bribery and corruption in the government	22	27	19	17	23	16	15	13
Lack of jobs, unemployment	20	23	24	16	11	21	14	17
Inability to access high-quality healthcare services	13	15	19	16	20	19	15	17
Insufficient level of social protection	10	11	9	12	12	13	13	11
Social stratification, a gap between the poor and the rich	9	9	7	7	10	9	7	6
Poor conditions for small/medium business development	5	7	6	6	11	5	6	3
Growth of crime, insufficient safety in the streets	3	5	3	5	13	7	7	3
Inability to access high-quality education	2	2	5	4	4	4	3	5
Lack of freedom and democracy	1		1	3	3	2	2	2
Other	1	1	1	1	4		2	3
Hard to say	1	1	1	2	3	1	1	2

Priority Areas for Reforms

Choosing not more than two from the areas listed, where does Ukraine need reforms the most?

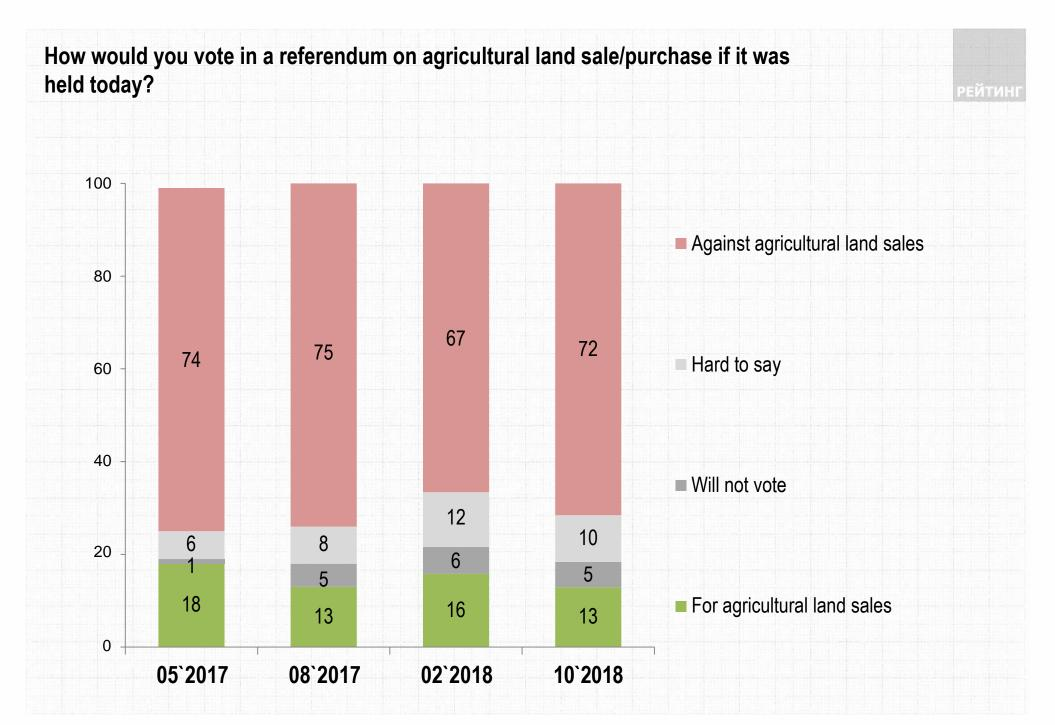
рейтинг



Choosing not more than two from the areas I most?	isted, v	where do	oes Ukra	aine nee	ed refori	ns the		рейтинг				
	NOT M						MORE THAN 2 ANSWERS					
REGIONS	West	Halychyna	Centre	North	Kyiv	South	East	Donbas				
ECONOMIC REFORMS	61	64	62	58	59	72	63	65				
SOCIAL REFORMS	47	41	54	37	32	48	38	45				
ANTICORRUPTION REFORMS	33	45	30	44	44	34	37	29				
POLITICAL REFORMS	10	13	16	16	22	14	16	17				
SECURITY SECTOR REFORMS	11	11	9	9	10	7	10	11				
HUMANITARIAN REFORMS	8	10	9	9	11	8	8	11				
Other	2		1	1	1	1	3	2				
Hard to say	5	3	3	5	4	4	3	4				

most?					РЕЙТИНГ
			NOT MO	RE THAN 2	ANSWERS
AGE	18-29	30-39	40-49	50-59	60+
ECONOMIC REFORMS	60	63	66	63	63
SOCIAL REFORMS	35	38	39	42	54
ANTICORRUPTION REFORMS	38	39	42	39	30
POLITICAL REFORMS	17	17	15	16	12
SECURITY SECTOR REFORMS	11	10	11	9	9
HUMANITARIAN REFORMS	14	10	8	7	7
Other	1	2	2	2	2
Hard to say	4	4	3	4	4

Attitude to Agricultural Land Sales



How would you vote in a referendum on agricultural land sale/purchase if it was held today?

- For agricultural land sales
- Will not vote
- Hard to say
- Against agricultural land sales

Type	of	locality	. Inco	me.	Age
Jbc	VI	locally			-Je

70

6

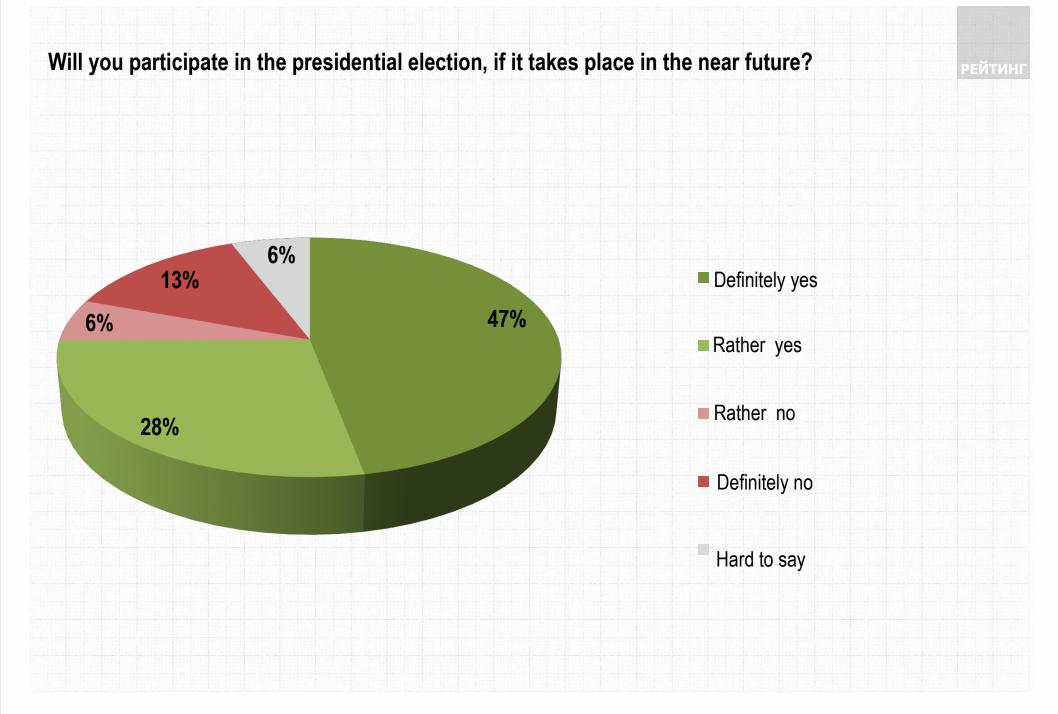
14

10

Cities

	Region	S	Villages	s 11 4 9	75
Kyiv	19 5 15	61	High-income	26 6 11	57
Halychyna	17 5 14	64	Middle-income	17 5 11	67
North	16 4 10	70	Low-income	10 6 10	74
·······································			Poor	9 5 8	77
West	15 6 11	69			
Centre	11 4 8	77	18-29	18 7 15	59
South	10 6 7	77	30-39	14 5 10	71
			40-49	15 5 9	71
East	9 7 9	75	50-59	11 5 9	75
Donbas	9 8 7	76	60+	9 4 8	79

Presidential Ratings



If the presidential election was next Sunday, how would you vote?

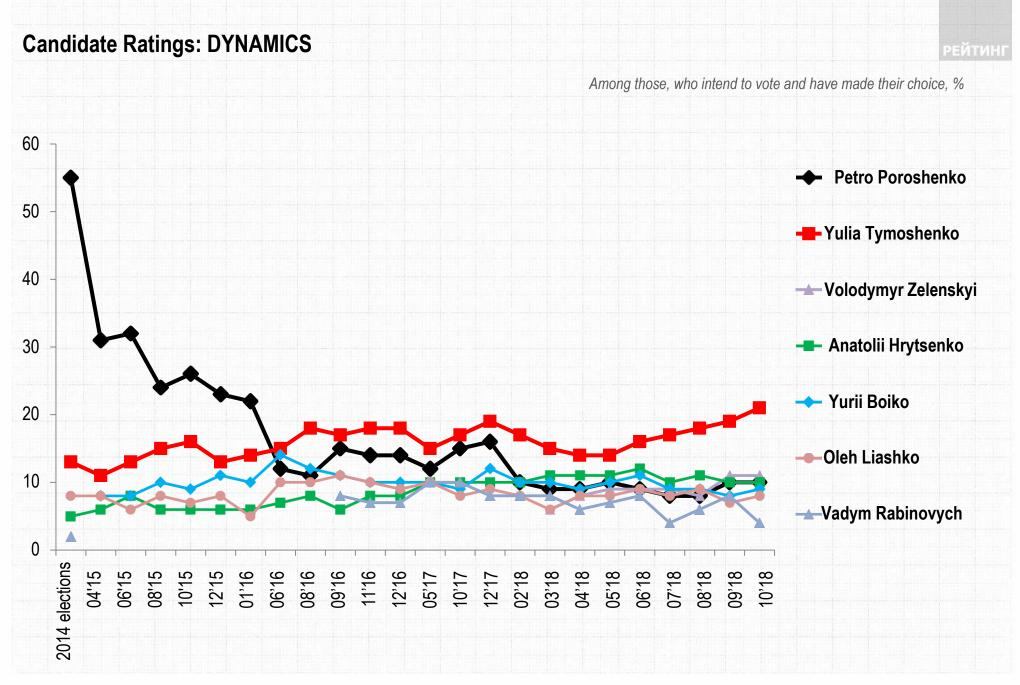
РЕЙТИНГ

	Among all, %	Among those, who intend to vote, %	Among those, who intend to vote and have made their choice, %
Tymoshenko Yulia	12.7	16.0	20.7
Zelenskyi Volodymyr	7.6	8.8	11.4
Poroshenko Petro	6.3	8.0	10.3
Hrytsenko Anatolii	6.2	7.7	9.9
Boiko Yurii	5.5	6.8	8.7
Liashko Oleh	4.9	5.9	7.6
Vakarchuk Sviatoslav	3.7	4.3	5.5
Muraiev Yevhenii	3.2	3.9	5.1
Rabinovych Vadym	2.3	2.8	3.7
Shevchenko Oleksandr	2.1	2.6	3.3
Sadovyi Andrii	1.8	2.2	2.9
Bezsmertnyi Roman	0.9	1.1	1.4
Nalyvaichenko Valentyn	0.9	1.1	1.4
Taruta Serhii	0.8	1.0	1.3
Koshulynskyi Ruslan	0.5	0.6	0.7
Yatseniuk Arsenii	0.5	0.6	0.7
Dobrodomov Dmytro	0.4	0.5	0.6
Other candidate	3.3	3.6	4.7
Hard to say	21.5	22.6	
Would not take part	15.1		

Candidate Ratings: DYNAMICS

Among those, who intend to vote and have made their choice, %

14 actions	04'15	06'15	08'15	10'15	12'15	01'16	06'16	08'16	09'16	11'16	12'16	05'17	10'17	12'17	02'18	03'18	04'18	05'18	06'18	07'18	08'18	09'18	10'18
20 ele																							
13	11	13	15	16	13	14	15	18	17	18	18	15	17	19	17	15	14	14	16	17	18	19	21
55	31	32	24	26	23	22	12	11	15	14	14	12	15	16	10	9	9	10	9	8	8	10	10
																6	8	9	9	9	8	11	11
5	6	8	6	6	6	6	7	8	6	8	8	10	10	10	10	11	11	11	12	10	11	10	10
	8	8	10	9	11	10	14	12	11	10	10	10	9	12	10	10	9	10	11	9	9	8	9
8	8	6	8	7	8	5	10	10	11	10	9	10	8	9	8	6	8	8	9	8	9	7	8
															7	8	9	8	9	7	8	7	6
																				4	-	_	5
2									8	7	7	10	10	8	8	8	6	7	8	4	6	8	4
																						3	3
	6	7	9	12	11	12	10	9	6	7	8	8	7	6	6	6	3	3	3	2	2	4	3
1	3	3	3	4	6	6	3	4	5	5	5	5	4	4	3	5	2	2	3	3	2	2	_
																1	2	2	2	1	2	2	1
16	27	23	25	20	22	25	29	28	21	21	21	20	20	17	21	17	17	16	11	18	17	9	9
	13 55 8 2 1	RI13115531568888212613	R 11 13 13 11 13 55 31 32 5 6 8 8 8 8 8 8 6 2 - - 1 3 3	ReI131113155531322455313224568688108868221333	R I	SoleII<	S AH1315161314131113151613145531322426232256866668810911108868785222211121333466	SHIII	RII			R I	$ \begin{array}{c c c c c c c c c c c c c c c c c c c $	$ \begin{array}{c c c c c c c c c c c c c c c c c c c $	$ \frac{13}{1} \frac{11}{13} \frac{13}{15} \frac{16}{16} \frac{13}{14} \frac{15}{15} \frac{18}{16} \frac{17}{18} \frac{18}{14} \frac{18}{14} \frac{18}{12} \frac{18}{16} \frac{18}{14} \frac{18}{12} 18$	R I	R I	R I	R I	R I	S H	R I	R I



Candidate Ratings: Regions

% of all respondents

West North Halychyna Centre **Kyiv** South East Donbas Tymoshenko Yulia Zelenskyi Volodymyr Poroshenko Petro Hrytsenko Anatolii Boiko Yurii Liashko Oleh Vakarchuk Sviatoslav Muraiev Yevhenii Rabinovych Vadym Shevchenko Oleksandr Sadovyi Andrii Nalyvaichenko Valentyn Bezsmertnyi Roman Taruta Serhii Koshulynskyi Ruslan Yatseniuk Arsenii Dobrodomov Dmytro Other candidate Would not take part Hard to say

For which candidate would you not vote under any circumstances?

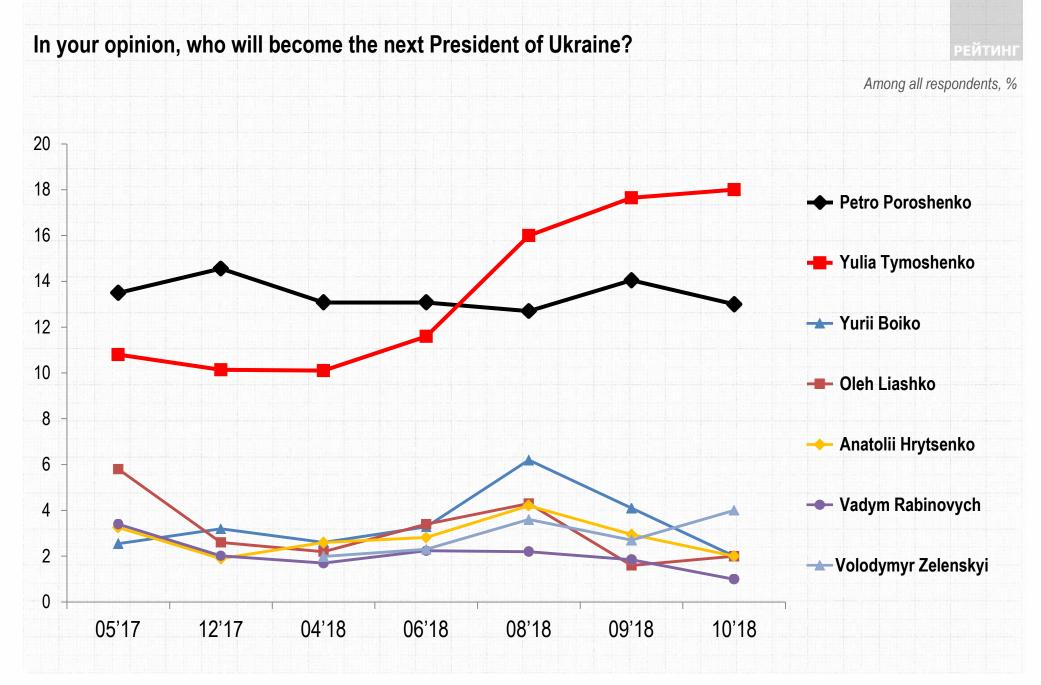
РЕЙТИНГ

	Among all, %	Among those, who intend to vote, %
Poroshenko Petro	50.2	51.4
Yatseniuk Arsenii	27.2	27.6
Tymoshenko Yulia	27.3	27.5
Liashko Oleh	24.4	25.5
Boiko Yurii	20.3	22.0
Rabinovych Vadym	17.2	18.3
Muraiev Yevhenii	10.1	10.1
Zelenskyi Volodymyr	8.1	8.4
Sadovyi Andrii	8.4	8.1
Taruta Serhii	8.0	7.8
Vakarchuk Sviatoslav	7.5	7.7
Hrytsenko Anatolii	7.1	6.9
Nalyvaichenko Valentyn	6.6	6.3
Koshulynskyi Ruslan	5.3	5.2
Shevchenko Oleksandr	5.6	5.2
Bezsmertnyi Roman	5.4	4.9
Dobrodomov Dmytro	4.9	4.7
Other candidate	2.3	1.7
Hard to say	19.6	14.6

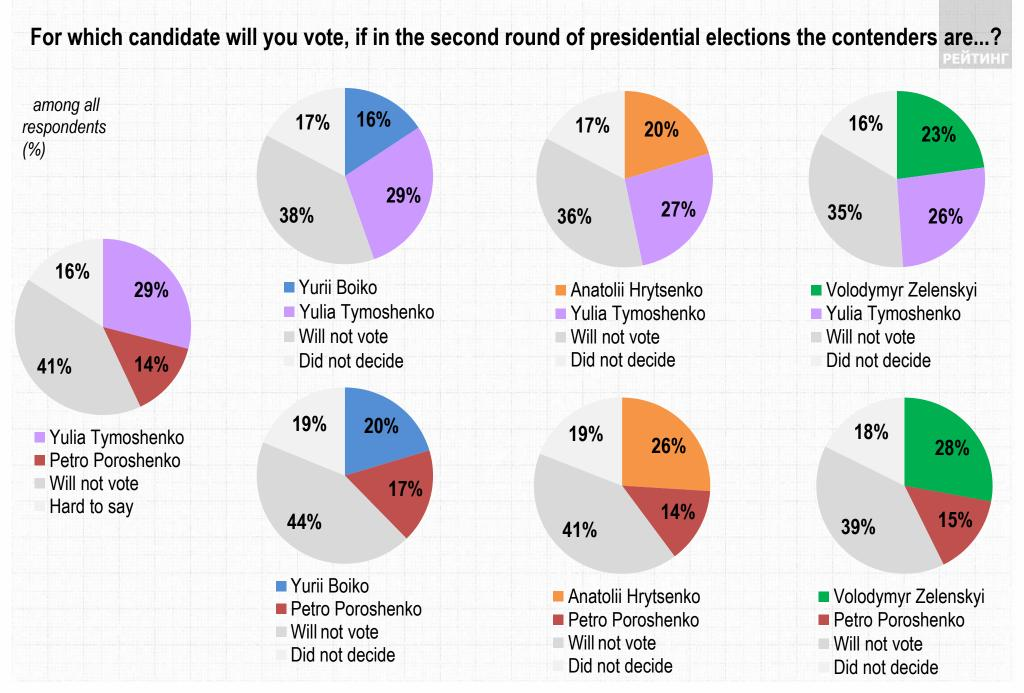
In your opinion, who will become the next President of Ukraine?

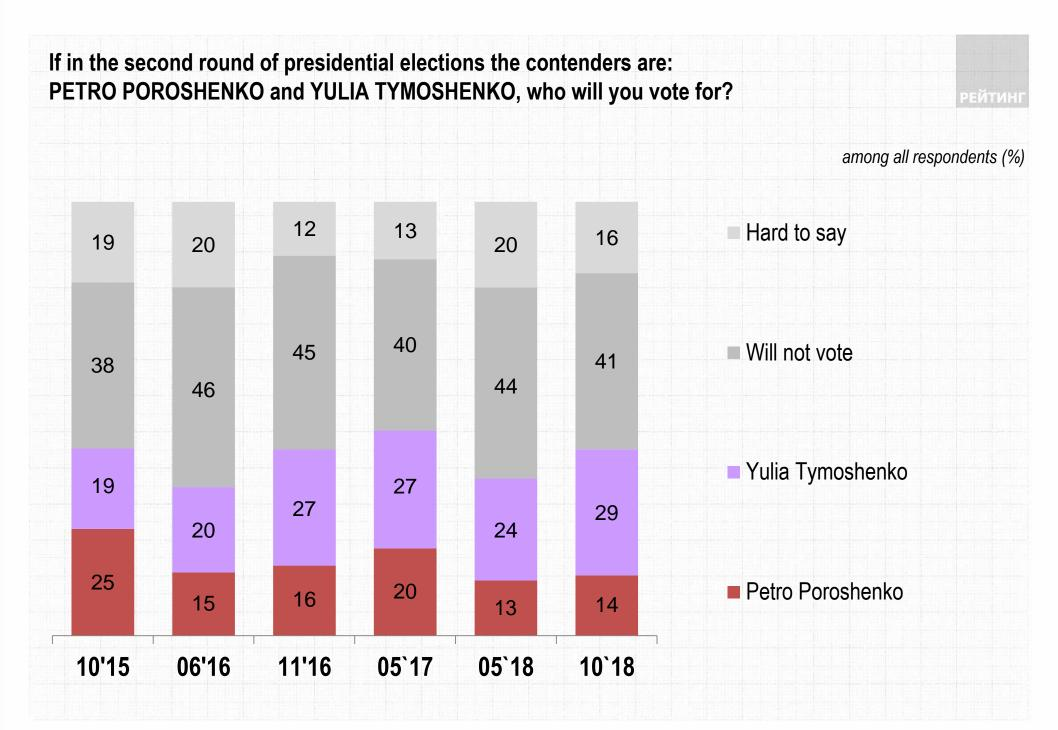
РЕЙТИНГ

	Among all, %	Among those, who intend to vote, %
Tymoshenko Yulia	17.6	20.1
Poroshenko Petro	13.0	13.9
Zelenskyi Volodymyr	3.6	3.9
Hrytsenko Anatolii	2.3	2.9
Boiko Yurii	2.3	2.8
Liashko Oleh	2.2	2.6
Vakarchuk Sviatoslav	1.3	1.4
Rabinovych Vadym	1.1	1.3
Muraiev Yevhenii	1.0	1.2
Shevchenko Oleksandr	0.9	1.0
Sadovyi Andrii	0.6	0.8
Taruta Serhii	0.4	0.4
Bezsmertnyi Roman	0.3	0.4
Nalyvaichenko Valentyn	0.3	0.4
Koshulynskyi Ruslan	0.2	0.3
Yatseniuk Arsenii	0.2	0.2
Dobrodomov Dmytro	0.1	0.1
Other candidate	2.7	2.7
Hard to say	50.0	43.8

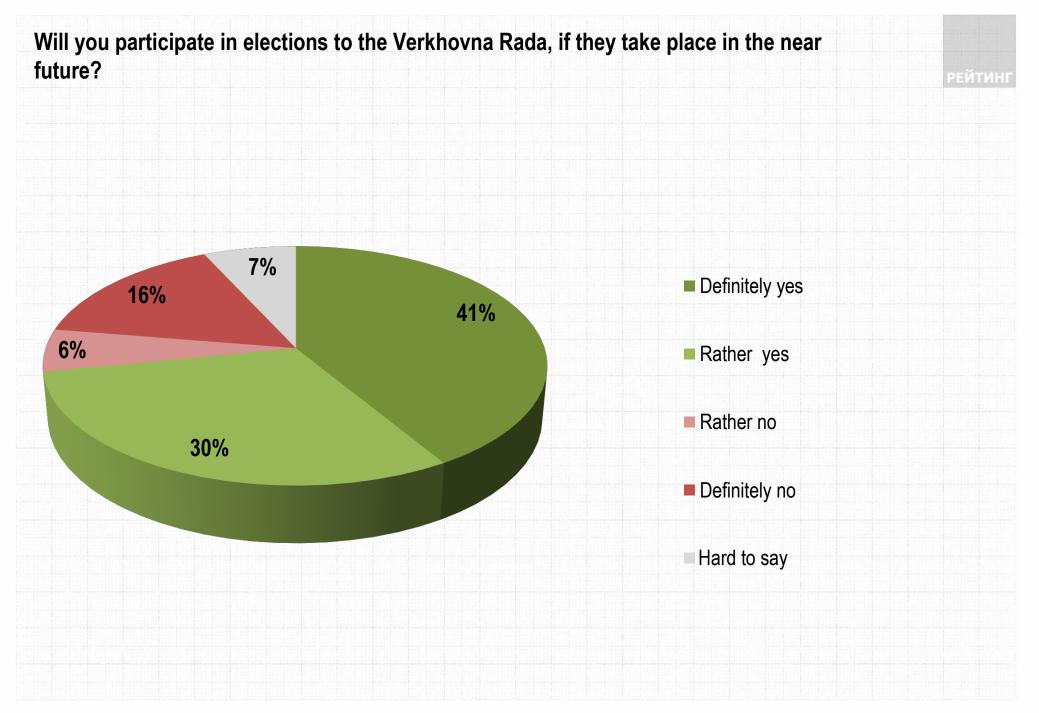


Second Round of Presidential Elections





Political Party Ratings



If parliamentary elections were to take place next Sunday, how would you vote?

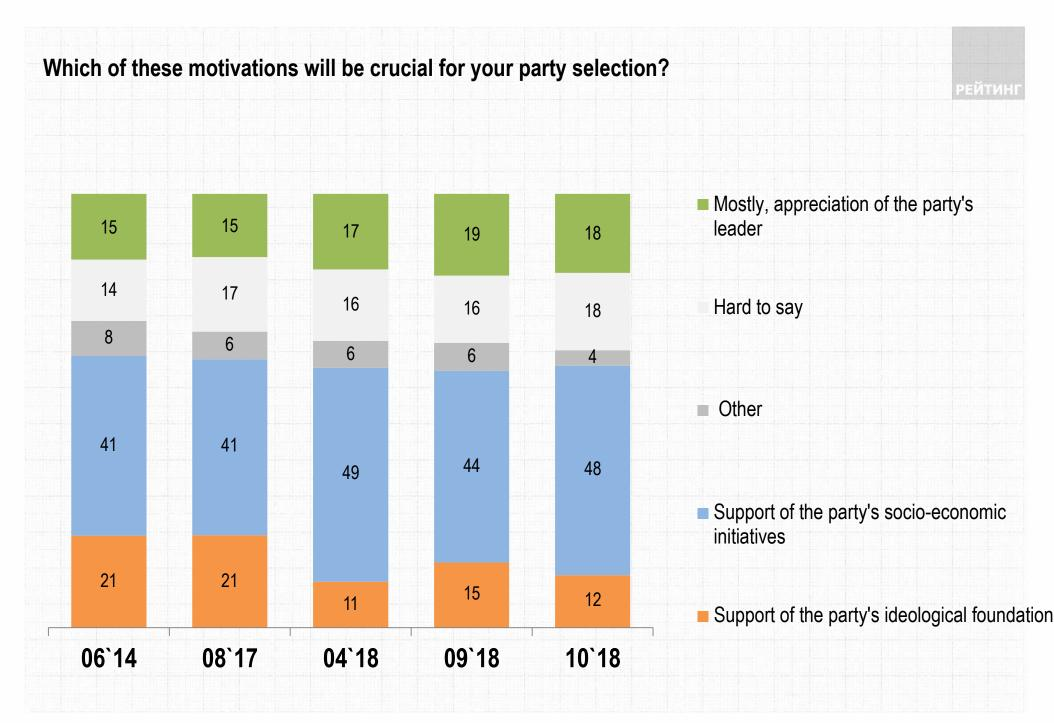
РЕЙТИНГ

	Among all, %	Among those, who intend to vote, %	Among those, who intend to vote and have made their choice, %
Batkivshchyna	13.3	17.3	21.7
Servant of the People	7.7	9.1	11.4
Civic Position	5.9	7.8	9.8
Opposition Bloc	5.8	7.3	9.2
PPB "Solidarity"	4.9	6.5	8.1
Radical Party	4.3	5.6	7.0
Nashi (Ours)	3.0	3.9	4.9
Self Help	2.7	3.5	4.4
For Life	2.5	3.3	4.1
UKROP	2.2	2.8	3.6
Svoboda	1.9	2.4	3.0
Agrarian Party of Ukraine	0.9	1.1	1.4
Justice	0.9	1.1	1.4
Osnova	0.7	0.8	1.0
People's Control	0.5	0.7	0.8
Revival	0.6	0.6	0.8
People's Front	0.4	0.5	0.6
Movement of New Forces	0.4	0.5	0.6
DIYA of Dmytro Yarosh	0.3	0.4	0.5
UDAR	0.3	0.3	0.4
Our Land	0.2	0.2	0.2
Socialist party	0.1	0.1	0.1
Other party	3.8	4.0	5.1
Hard to say	19.6	20.3	
Would not take part	17.2		

Political Party Ratings: DYNAMICS

Among those, who intend to vote and have made their choice, %

	elections 10'2014	04'15	06'15	08'15	10'15	12'15	01'16	02'16	06'16	08'16	09'16	11'16	12'16	05'17	08'17	10'17	02'18	03'18	04'18	05'18	06'18	07'18	08'18	09'18	10'18
Batkivshchyna	6	11	12	13	15	12	13	16	18	18	16	17	16	14	17	16	17	16	16	17	17	17	20	21	22
Servant of the People																		5	9	9	10	10	11	11	11
Opposition Bloc	9	12	13	14	14	12	14	13	16	13	11	11	12	10	9	9	9	9	10	10	11	9	11	8	9
PPB "Solidarity"	22	23	21	19	20	17	16	13	9	9	14	13	12	10	12	14	9	9	8	9	7	7	7	9	8
Radical Party	7	9	8	9	6	8	7	9	11	11	11	8	9	9	9	8	9	9	8	8	8	8	7	7	7
Civic Position	3	4	7	5	4	4	4	5	5	5	4	6	7	8	8	7	9	9	10	12	11	10	11	9	10
For Life											6	6	6	9	9	9	10	8	8	9	10	6	7	9	4
"Nashi" party																						3	-	-	5
SELF HELP	11	12	13	12	10	12	14	14	12	11	7	7	9	7	7	7	6	7	5	5	5	5	4	5	4
Svoboda	5	5	5	4	5	8	8	5	5	6	6	6	6	7	7	6	4	4	4	3	4	4	4	4	3
UKROP			1	2	4	5	5	4	3	2	2	2	3	2	2	2	2	2	2	1	1	2	1	2	4
Agrarian Party					1	1	2	1	1	1	2	2	2	2	2	3	2	3	3	2	2	3	3	2	1
Justice																		2	2	1	2	1	2	2	1
People's Front	22	6	3	2	1	1	1	1	1	1	2	1	1	1	1	1	1	1	1	1	1	1	1	1	1
Revival						4	2	3	2	2	2	1	1	2	2	2	1	1	1	1	1	1	2	1	1
Movement of New Forces	6								3	3	3	3	3	2	2	2	2	1	1	1	1	1	1	1	1
Other party	15	18	17	20	20	16	14	16	14	18	14	17	13	17	13	14	19	14	13	11	10	12	9	8	8



Which of these motivations will be crucial for your party selection?

- Support of the party's ideological foundation
- Support of the party's socio-economic initiatives
- Other

Hard to say

Mostly, appreciation of the party's leader

Regions. Age

West	11	40	4 23	22
Centre	10	47	4 17	22
North	12	45	4 18	22
Halychyna	15	45	<mark>3</mark> 19	19
East	12	56	4	13 16
Donbas	13	51	5 1	6 15
South	10	55	3 1	9 14
Kyiv	19	44	32	2 12
18-29	11	44	4 21	21
30-39	12	46	4 19	18
40-49	13	46	4 18	18
50-59	13	51	3 17	7 17
60+	12	52	3 16	5 18

Party supporters

Servant of the People	10	41	4	1	43	
Radical party	11	42	2	8	38	3
Batkivshchyna	11	5	55	2 9)	25
UKROP	14					
Civic Position	16		53	2	8	22
Nashi (Ours)	13		65		22	19
PPB "Solidarity"	23		52		24	19
Opposition bloc	14		67		ŀ	4 15
For Life	19		61		1.	4 15
Self Help	21		57		3 క	5 14
Svoboda	28		48		3 10) 12
Did not decide	10	47		4	29	11
Will not vote	5	32	7	48		7

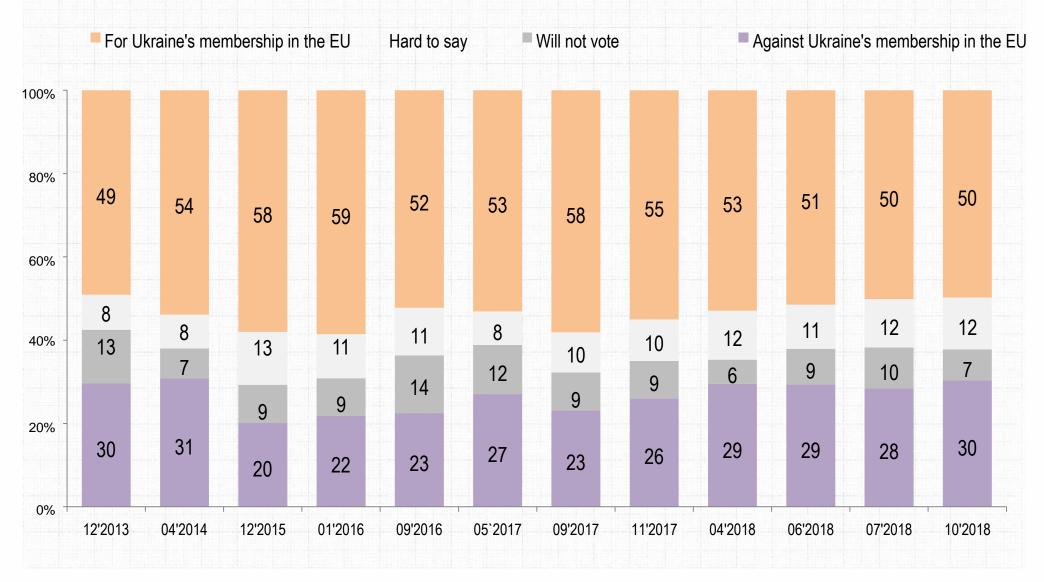
RATING, KIIS, RAZUMKOV CENTRE | Electoral Sentiment Monitoring in Ukraine | November 2018

РЕЙТИНІ

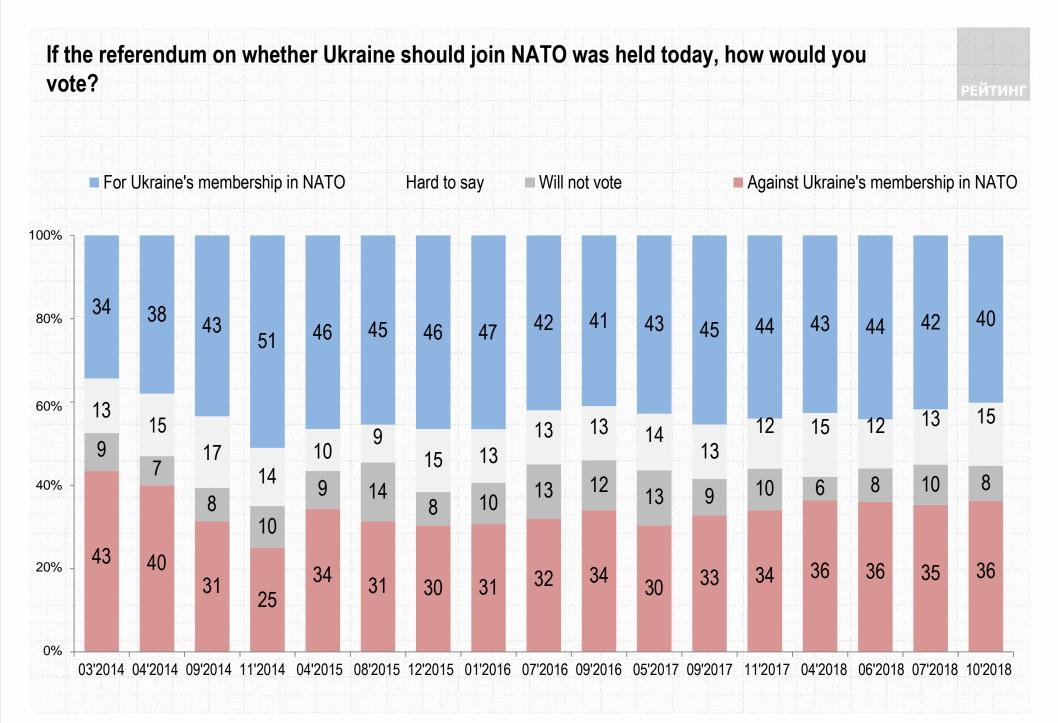
Foreign Policy Sentiment

If the referendum on whether Ukraine should join the EU was held today, how would you vote?

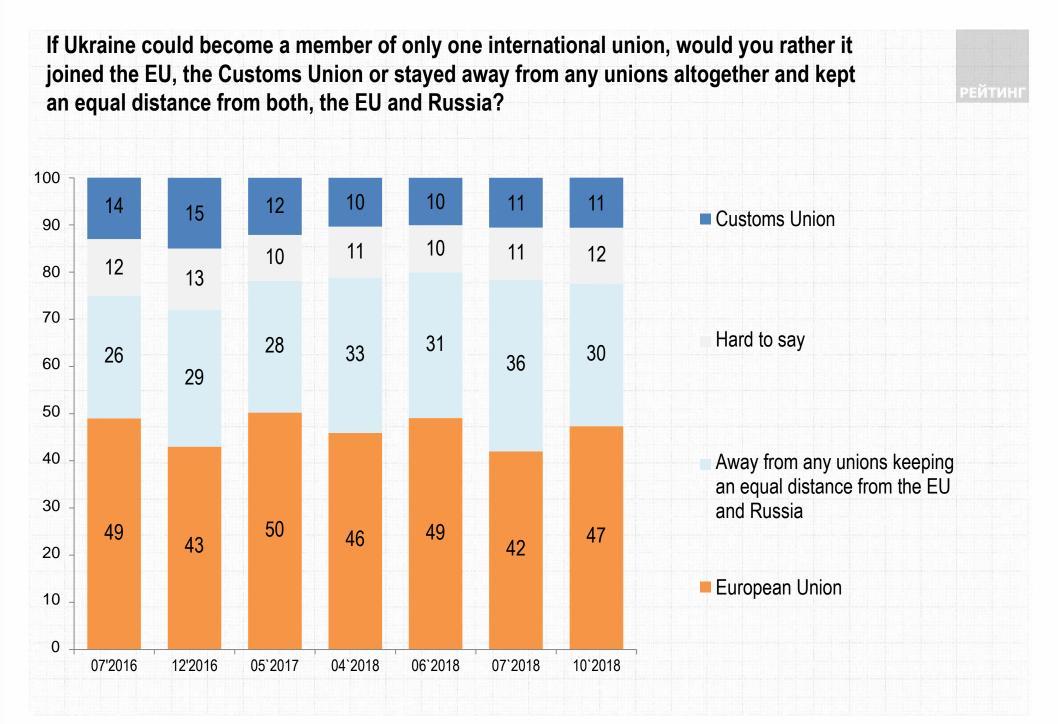
РЕЙТИНС



								РЕЙТИ
	For Ukraine's memb	ership in the	EU		οnΔ	In	com	•
	Will not vote				Age		com	
	Hard to say			18-29	60		8	11 21
	Against Ukraine's m	embersnip ii	n the EU	30-39	52		7 12	29
	Regions	1		-	JZ		1 12	23
Halychyna	81		478	40-49	50		8 12	31
	01		470	50-59	49		7 11	33
West	65	8	12 16	-				
Kyiv	62	6 1	13 19	- 60+	42	7	15	36
North	55	7 16	22					
Centre	53	6 16	25	High-income	63		7	9 21
South	33 11	11	45	Middle-income	58		6	10 25
East	31 7 12	-	50	Low-income	49		8 12	32
- onbas	<mark>26</mark> 13 11		50	Poor	39	8	16	37

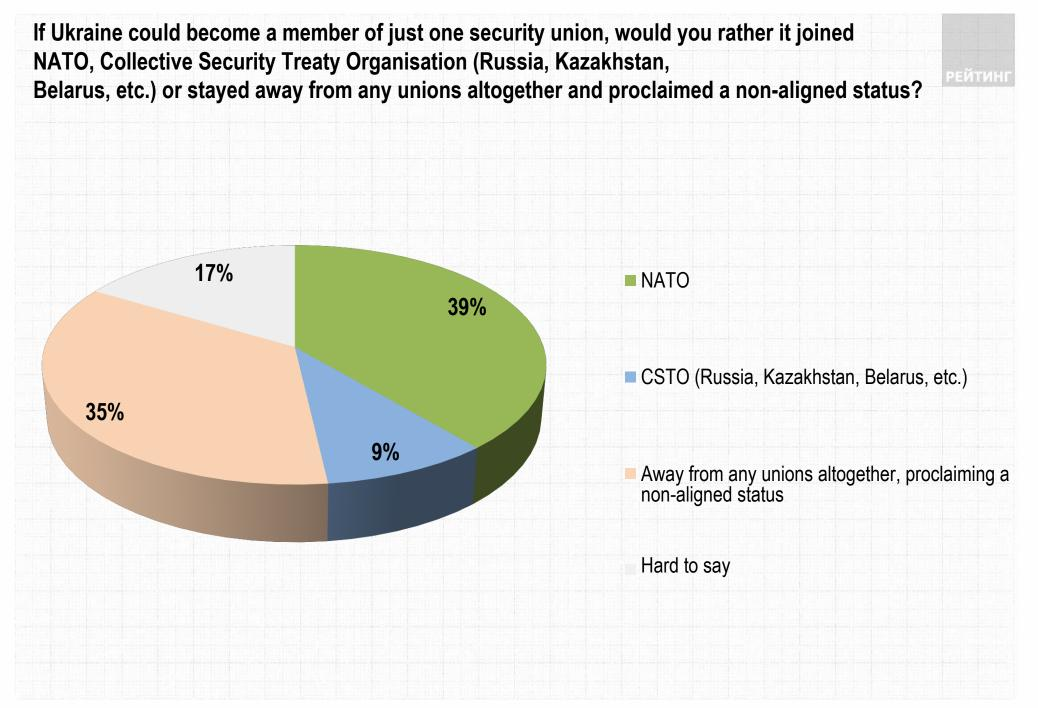


lf the r you vo		dum d	on w	heth	er Uk	raine	e shc	ould jo	oin NATO was held to	oday, how	wou	ıld		РЕЙТИНГ
	For UI		memt	bershi	o in NA	ТО				Age.	. Inc	com	е	
	Hard t								18-29	44		10	17	29
	Agains		ne's m gior		rship ir	n NAT(0		30-39	41		9 15		36
Halychyna			71			6	14	10	40-49	41	ę	9 15		36
			7 1		0			a de la	50-59	42		8 14		37
Kyiv - West		54 53			6 10	17 21	23	3 17	60+	36	8	15		41
- North		46		8	17		29							
Centre		44		6	20		30		High-income	53	7		11	29
- East	22	8	11			58			Middle-income	47		7	13	33
- South	21	12	11			56			Low-income	39	9	15		37
- Donbas	18	12	12			58			Poor	32	9	18		42



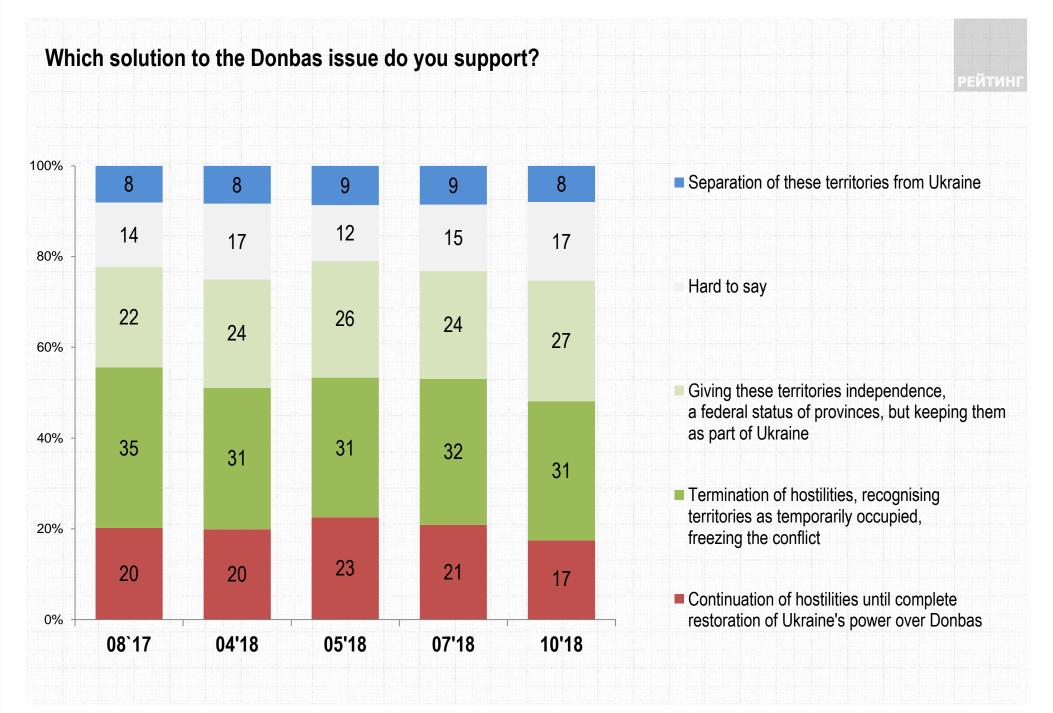
If Ukraine could become a member of only one international union, would you rather it joined:

European Ur					Age. Inc	come. El	U Supp	ort			
Away from any u	inions keeping an e	equal distance fro	m the EU and R	ussia							
Hard to say					18-29	58		24	11 7		
Customs Uni	on of Russia, E	Belarus and Ka	azakhstan		30-39	49	30		11 10		
	Re	gions			40-49	47	31	1	1		
		70			50-59	46	33	1	10 11		
Halychyna	78			15 7	60+	40	32	14	14		
West	6	2	25	11 1							
Kyiv	60)	21	12 7	High-income	59		24	98		
- North	52	52		52		14 7	Middle-income	56		27	98
Centre	49		30	14 7	Low-income	47	32	-	11 11		
- Ochie	+3		50	14 /	Poor	36	34	17	14		
East	30	38	12	20							
South	30	40	13	18	For EU membersh <mark>ip</mark>		92		4 3		
- Donbas	24	42	12	22	Against EU membershi <mark>p</mark> 1	66		6	27		

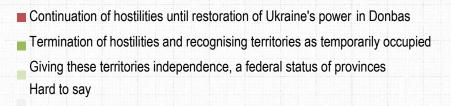


	NATO							ΝΔΤ	O Support.	Attituda	to P.	lee	ia
	Away from any	unions							o oupport.	Attitude		A331	a
	Hard to say CSTO (Russia,	Kazakhsta	an, Belar	us, e	tc.)			18-29	43	34		18	6
	Regio	ns. Ag	je					30-39	40	36		16	8
		<u></u>		10		40		40-49	40	36		16	8
alychyna _		69		18		12		50-59	40	35		15	10
Kyiv _	53		23		19	5		60+	34	36	17	7	13
West	52		27		20	1							
North	43		32		18	6	For NATO memb	ership		93			4
Centre	41		34		19	5	Against NATO me	embership	69		8	22	2
East	22	47		14	1	7		1					
South	20	46		15	1	9	Russia is the agg	ressor	54		29	1	14
Donbas	18	49		14	19	9	Russia is NO aggressor	T the	47	1	4	28	

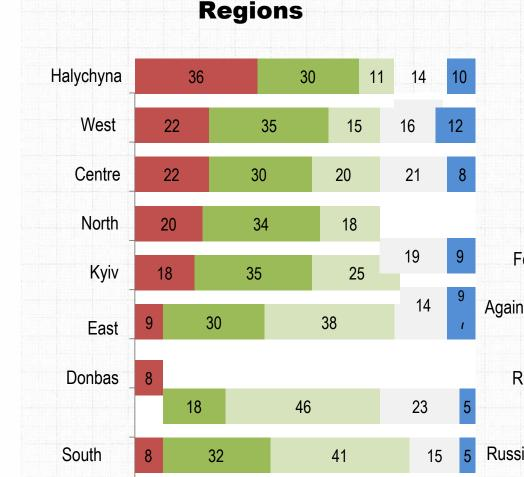
Donbas Issue



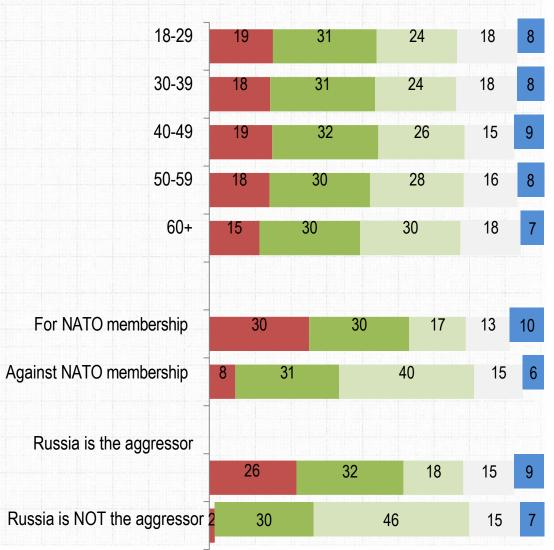
Which solution to the Donbas issue do you support?



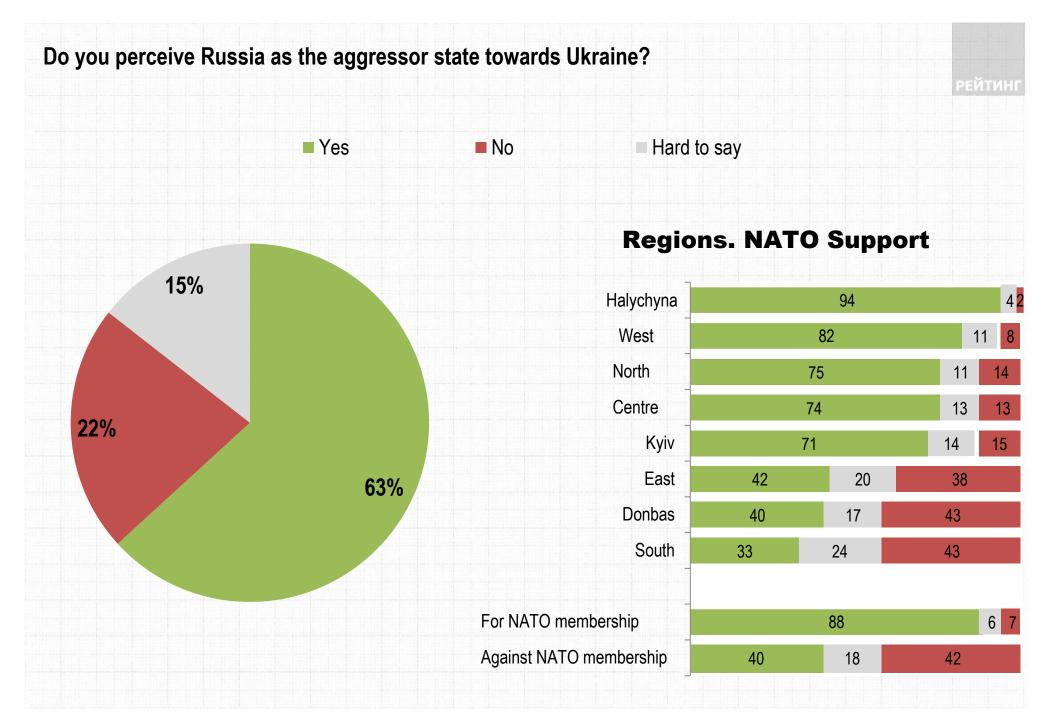
Separation of these territories from Ukraine



Age. NATO Support. Attitude to Russia



Attitude to Russia



CONTACT

Sociological Group "Rating"

3 Ivana Mazepy st., office 3 01010, Kyiv, Ukraine (+380 44) 254-3693 (+380 44) 254-3694 http://ratinggroup.ua/ info@ratinggroup.ua

